


The Paradise Invitational



January 12-13, 2013



Located in the Historic Courthouse Santa Barbara, California

Hosted by:

Danielle De Smeth, Esq.

X

The Mock Trial Teams from UCSB and UC Irvine

The Match System

A new pairing method at the Paradise Invitational

At UC Irvine, we like experimenting with new pairing systems. While it's impossible to use a bracket pairing system for this 12-team tournament, with the help of UCLA's Mike Kelly, we have devised a new pairing method I call the Match System. It aims to balance everyone's strength of schedule while giving teams some control over who they face—similar to a challenge format. Here is how it works.

We used AMTA's <u>bonus bid rankings</u> to divide the 12-team field into three groups of four teams. (Impressively, 9 of the 12 attending teams rank among the top 100 of all college teams nationwide.) We get the following divisions:

Palm Tree Division	Hibiscus Division	Piña Colada Division
UCLA A	Stanford A	UCLA B
Berkeley B	San Diego A	Santa Barbara A
Claremont McKenna A	Arizona State A	Fresno A
Irvine A	Irvine B	Irvine C

In order to balance everyone's strength of schedule, during the first three rounds of the tournament, every team will play exactly one opponent from each of the three divisions. In round four, normal pairing methods will be used—teams will be paired according to record.¹

But during those first three rounds, teams will have some say over who they face. Befoe the tournament, each team will rank its preference for each division. For example, Stanford A will rank each of the teams in the Palm Tree division in terms of their first choice opponent, second choice opponent, etc. And it will do the same for the other divisions—Hibiscus and Piña Colada. **Please submit your rankings by clicking here.**

Once teams have submitted their rankings, we will "match" teams based on mutual preference. For example, if Stanford A designates Berkeley B as its first choice from the Palm Tree Division and Berkeley B designates Stanford A as its first choice from the Hibiscus Division, then Stanford A and Berkeley B will be paired. Once the "matches" have been made, we will pair teams based on their second choices, etc.

Regardless of rankings and "matches," each team will still face exactly one opponent from each division during the tournament's first three rounds.

¹ In round four, teams will be paired top down according to their record (subject to side constraints, previous meeting constraints, and same school constraints).

Team	Round One	Round Two Round Three		Round Four	Totals	
					W CS PD	
Arizona State A	D v 732	P v 965	D v 820	P v 408		
712	W = W	W L	W L	L L	4 14 14	
Hibiscus	12 21	1 -7	1 -1	-12 -1		
Berkeley B	D v 965	P v 319	P v 318	D v 732		
663	W L	L L	L T	W W	3.5 20 11	
Palm Tree	1 -6	-4 -14	-1 0	12 23		
Claremont A	P v 712	D v 320	D v 964	P v 663		
732	L L	L W	L L	L L	1 14 -87	
Palm Tree	-12 -21	-11 5	-9 -4	-12 -23		
Fresno A	D v 319	P v 964	P v 320	D v 712		
408	W L	L L	W W	W W	5 15 -8	
Pina Colada	4 -5	-5 -22	3 4	12 1		
Irvine A	D v 586	P v 820	D v 663	P v 964		
318	W W	W W	W T	W W	7.5 13 68	
Palm Tree	6 19	6 22	1 0	2 12		
Irvine B	P v 408	D v 663	D v 918	P v 965		
319	W L	W W	W W	L L	5 20 16	
Hibiscus	5 -4	4 14	13 6	-5 -17		
Irvine C	D v 820	P v 732	D v 408	P v 918		
320	W L	W L	L L	L L	2 13 -22	
Pina Colada	1 -3	11 -5	-3 -4	-5 -14		
San Diego A	D v 964	P v 586	P v 319	D v 320	5 44 40	
918	W W	L W	L L	WW	5 14 10	
Hibiscus	2 8	-4 4	-13 -6	5 14		
Santa Barbara A 586	P v 318 L L	D v 918 W L	D v 965 L L	P v 820 W W	3 21 -33	
Pina Colada	-6 -19	4 -4	-9 -7	1 7	3 21 -33	
Stanford A	P v 320	D v 318	P v 712	D v 586		
820	W L	L L	$\mathbf{W} \mathbf{L}$	L L	2 17 -34	
Hibiscus	3 -1	-6 -22	1 -1	-1 -7	2 1, 31	
UCLA A	P v 918	D v 408	P v 732	D v 318		
964	L L	W W	W W	L L	4 19 16	
Palm Tree	-2 -8	5 22	9 4	-2 -12		
UCLA B	P v 663	D v 712	P v 586	D v 319		
965	L W	W L	W W	W W	6 16 49	
Pina Colada	-1 6	7 -1	7 9	5 17		

Top Teams					
1st Place	Irvine A	7.5 wins	13 CS	68 PD	
2nd Place	UCLA B	6	16	49	
3rd Place	Irvine B	5	20	16	
4th Place	Fresno A	5	15	-8	
5th Place	San Diego A	5	14	10	
6th Place	UCLA A	4	19	16	

Top Attorneys			
Amanda Mundell	UCLA B	20 ranks	Plaintiff
Rahul Hari	Irvine A	19	Plaintiff (17 Defense)
Ayelet Bitton	San Diego A	19	Defense
David Ganey	Arizona State A	19	Plaintiff
Justin Bever	Arizona State A	18	Defense
Rachel Yang	Berkeley	17	Defense
Kevin Wang	Irvine B	17	Defense
Shanna Hesketh	Fresno A	16	Defense

Top Witnesses			
Amanda Mundell	UCLA B	19	Defense
Mazamir Yousefi	Irvine A	18	Plaintiff
Ian Beck	Arizona State A	17	Defense
Zavi Brown	Stanford A	17	Plaintiff
Philip Raucci	UCLA B	17	Plaintiff
Simone Leighty	Fresno	17	Defense
Gerard Gully	Irvine C	16	Plaintiff
David Ganey	Arizona State A	15	Defense
Michael Galdes	Irvine B	15	Defense
Monique Matar	Santa Barbara A	15	Plaintiff

"People's Choice" Awards

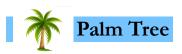
We asked high school students -- all mock trial competitors themselves -- to serve as jurors. They filled out ballots, too. Here's what they thought:

	<u>Team</u>	Winning Percentage	Average Margin of Victory
1st Place	Irvine A	100%	+ 19
2nd Place	UCLA A	100%	+ 16
3rd Place	Irvine B	100%	+ 14
4th Place	UCLA B	78%	+ 4
5th Place	Irvine C	50%	+ 1

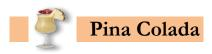
These are the competitors who received multiple #1 ranks from the jurors.

"People's Choice" Attorneys		"People's Choice" Witnesses	
Rahul Hari, Irvine A	6	Rachel Vinson, Claremont A	4
Amanda Mundell, UCLA B	3	Zavie Brown, Stanford A	3
Michael Galdes, Irvine B	3	Iain Lampert, UCLA A	3
Grant Mason, Fresno A	3	Andrew Burt, Berkeley B	2
James Caress, UCLA A	3	Kevin Wang, Irvine B	2
Monique Matar, UCSB A	3	Golzar Yousefi, Irvine A	2
Kevin Wang, Irvine B	2	Michael Galdes, Irvine B	2
Eric Zaarour, Irvine B	2	Brett Russell, Santa Barbara A	2
Brandon Hughes, UCLA A	2	Michael Bezer, UCLA B	2
Olivia Alvarado, Stanford A	2	Mazamir Yousefi, Irvine A	2
San Stone, Claremont A	2	Monique Matar, UCSB A	2
		Emily Brisky, Fresno A	2
		Ijeonna Eke, Berkeley B	2

Division Champions







Irvine A UCLA B